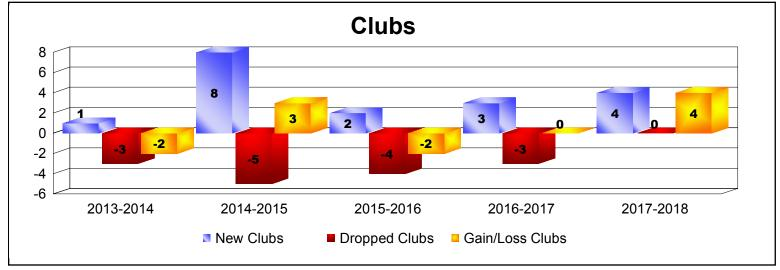
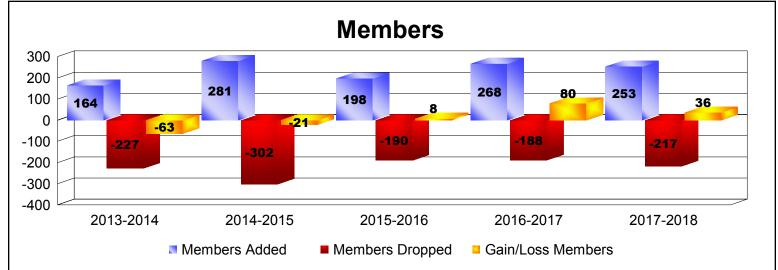
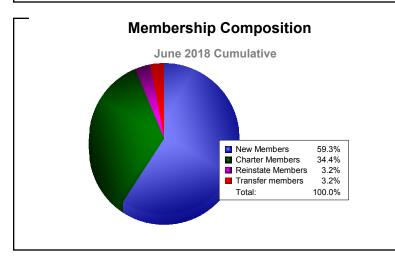
District B 6

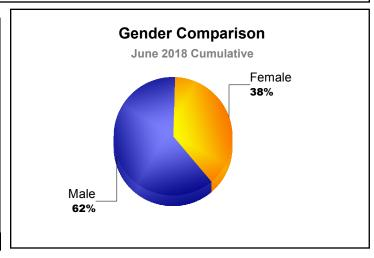
As of June 2018 Cumulative

Year	New Clubs	Dropped Clubs	Gain/ Loss Clubs	New Members	Charter Members	Reinstate Members	Transfer Members	Total Member Added	Total Members Dropped	Gain/ Loss Members
2013-2014	1	-3	-2	57	52	52	3	164	-227	-63
2014-2015	8	-5	3	76	193	7	5	281	-302	-21
2015-2016	2	-4	-2	133	46	13	6	198	-190	8
2016-2017	3	-3	0	165	76	26	1	268	-188	80
2017-2018	4	0	4	150	87	8	8	253	-217	36
Average	4	-3	1	116	91	21	5	233	-225	8









MBR0065 Page 1 of 1 8/27/2018 9:21:42AM